

Custom Made Stainless Steel Sink Tops and Countertops

LIST PRICE CUSL-31

Effective: December 4, 2006 Supersedes CUSL-30







Elkay's reputation for attention to fabricating details and superior craftsmanship in working with corrosion resistant stainless steel extends well over 80 years. Elkay will also counsel in the design and layout planning of your requirements.

TERMS AND CONDITIONS

Pricing

All prices and product specifications are subject to change without notice. Prices are F.O.B. factory. No freight allowance.

Taxes

All Federal, State or Local Taxes when appropriate to be added.

Electronic Data Interchange (EDI)

Elkay supports the following EDI transaction sets: Inbound Purchase Orders (850), Outbound Invoices (810), Advanced Ship Notice (856), Inbound Remittance Advice (820) and Outbound Order Acknowledgement (855). Please contact Elkay's EDI Coordinator at (630) 574-8484 to discuss the list of current transaction set versions and your implementation requirements.

Cancellation

On custom made models designed to customer's specifications, an engineering charge will be assessed if order is cancelled before fabrication has commenced. If cancellation is *after fabrication is started*, cancellation charge will be dependent on extent of work performed.

Return Goods

No returns allowed on custom made products.

Limited Warranty

All Elkay products are warranted to be free from manufacturing defects. If item is defective due to faulty materials or workmanship, a new item or like type and size will be supplied. (This warranty does not cover installation charges.)

Loss and/or Damage in Transit

Our liability ceases upon delivery of the goods to the carrier at our factory. Claims for damage and/or loss in transit to be made by the consignee against the carrier. We will assist and cooperate in the processing of such claims upon customer's request.

Payment Terms

2% 10th prox.

ARCHITECTURAL SPECIFICATIONS

Custom made stainless steel sink tops and countertops shall be of sizes and dimensions as shown on plans, and be as manufactured by ELKAY MANUFACTURING COMPANY, Broadview, Illinois and shall be fabricated as follows:

Shall be made of #18 gauge, Type 304, 18-8 stainless steel bonded to and reinforced with #14 gauge steel plate welded to 3/4"x3/4"x1/8" angle iron. 1 1/2" thick wood strips provided for fastening to cabinets. One-piece construction of drainboards, rims, back and return end/s with intersections of 1/4" radius. Drainboards with fan-shaped drain area. Sink bowls with 1 3/4" radius for horizontal and vertical corners integrally and seamlessly welded into top. Overlapping or soldered edges not permitted. Underside sound-deadened. Exposed surfaces blended to an Elkay satin finish.

Elkay 2222 Camden Court Oak Brook, Illinois 60523 U.S.A. elkavusa.com Phone: (630) 574-8484 Fax: (630) 575-4760 Customer Service: (630) 572-3192

Custom Made Sink Products

ELKAY POINTS OF SUPERIORITY

- 1. Elkay "Lusterton" Custom Cabinet Sink and Countertops are fabricated of #18 gauge nickel bearing (18-8, Type 304) stainless steel bonded to, and reinforced with, #14 gauge steel plate and 3/4"x3/4"x1/8" angle iron.
- 2. Intersections where sink bowls meet drainboards are rounded to sanitary radii.
- Drainboard, sink bowls, raised rims and backsplash are welded, ground and polished smooth to a one-piece seamless appearance.
- All corners in sink bowls (horizontal and vertical) are rounded to 1 3/4-inch radii.
- 5. Drainboards have large, fan-shaped areas pitched to drain. To incorporate pitch, drainboard must be minimum 15" long.
- Entire underside of sink top and bowl is fully undercoated to dampen sound and prevent condensation.
- 7. Superior surface finish and satin luster achieved through special hand polishing operations by master craftsmen.

HOW TO MEASURE

- 1. Measure, in inches, along wall or walls where top is to be installed.
- 2. Establish overall counter width, front to back, (standard is 25"), including backsplash thickness.
- Determine height of backsplash (measured from top of raised rim.)* (Standard is 4") Determine thickness of backsplash, (Standard is 1 1/2").
- 4. Determine sink bowl size and its location. (See pages 4 and 5.)
- 5. List special features such as range cutout, return ends, rounded corners, etc. (See pages 6 and 7.)

* Explanatory Note:

Elkay Custom Sink Tops and Countertops are provided with our standard 5/32" raised rim. Flat rim is available at no additional charge. For rims other than 5/32" or flat, please refer to Custom Feature #17 on page 7.

HOW TO ORDER

- 1. When ordering Elkay custom made stainless steel sink and countertops, accuracy of dimensions is of the utmost importance.
- Furnish a sketch of sink or counter arrangement marked with proper dimensions, and special features. Remember, you cannot give too much information.
- 3. Always include the following information:
 - a) Show dimension from end of counter to center line of single compartment sink models...or
 - b) Show dimension from end of counter to center line of partitions of two or more compartment sink models.
 - c) Specify model number of faucet and other trim desired, if not included with the sink model chosen.
 - d) Indicate manufacturer's name and complete model number of range unit to be installed if applicable.
 - e) Indicate and locate all cutouts or special conditions you require. (See pages 6 & 7.)

HOW TO PRICE

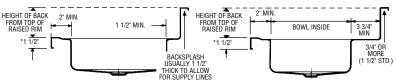
For Basic Counter Tops up to 25" wide

- Add all wall dimensions to determine total linear inches of counter. From Schedule for Countertops on page 3 locate total inches column one. Under proper backsplash height column, read total price of basic counter.
- When sink bowl is desired, add to price of basic counters, the price of sink model chosen, as shown on pages 4 and 5 (custom sizes are available).
- 3. Add the price of all special features applicable, as shown on pages 6 and 7.

Illustration A

Limitation profile of sink when wall faucets are used.

Limitation profile of sink when <u>deck</u> faucets are used.



* 1 1/4" top thickness can be furnished when specified at no additional cost.

Illustration B

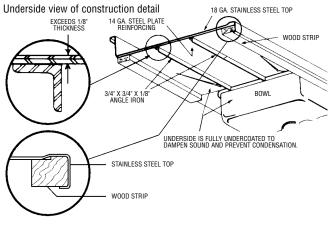
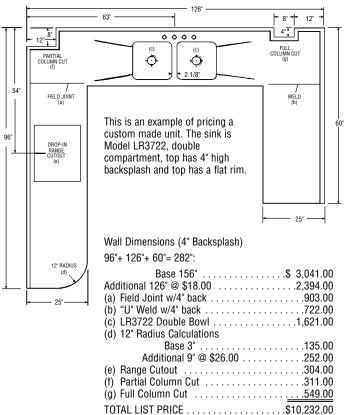


Illustration C



Custom Made Countertops

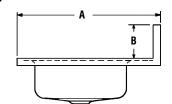
- List prices on this page cover countertops only.
- For in-between sizes use price of next longer size.
- Length, inches are total wall measurement (straight, L or U shape).
- Prices shown are for countertops up to 25" wide.
- For tops over 25" wide, see Illustration D.
- Pages 4 and 5 show sink bowls and list prices.
- Pages 6 and 7 show prices for additional custom features.

SCHEDULE FOR COUNTERTOPS

		BAC	(SPLASH HE	IGHTS	
Length in Inches	No Back	4" Back	8" Back	12" Back	16" Back
15"	\$ 426.00	\$ 462.00	\$ 492.00	\$ 515.00	\$ 548.00
18"	478.00	518.00	553.00	583.00	625.00
21"	530.00	574.00	614.00	652.00	699.00
24"	583.00	628.00	675.00	720.00	774.00
27"	635.00	683.00	736.00	790.00	850.00
30"	689.00	737.00	798.00	858.00	927.00
33"	773.00	793.00	859.00	926.00	1,030.00
36"	830.00	847.00	921.00	995.00	1,106.00
39"	845.00	902.00	964.00	1,064.00	1,181.00
42"	878.00	957.00	1,043.00	1,132.00	1,256.00
45"	915.00	1,012.00	1,104.00	1,201.00	1,332.00
48" 51"	951.00	1,067.00	1,165.00	1,269.00	1,407.00 1,483.00
54"	987.00 1,022.00	1,121.00 1,177.00	1,226.00 1,287.00	1,338.00 1,406.00	1,465.00
57"	1,022.00	1,232.00	1,349.00	1,400.00	1,634.00
60"	1,122.00	1,285.00	1,410.00	1,544.00	1,709.00
63"	1,147.00	1,341.00	1,471.00	1,612.00	1,784.00
66"	1,170.00	1,396.00	1,532.00	1,681.00	1,861.00
69"	1,265.00	1,450.00	1,594.00	1,749.00	1,936.00
72"	1,313.00	1,505.00	1,654.00	1,818.00	2,011.00
75"	1,361.00	1,554.00	1,716.00	1,889.00	2,089.00
78"	1,408.00	1,616.00	1,777.00	1,957.00	2,167.00
81"	1,457.00	1,670.00	1,838.00	2,026.00	2,265.00
84"	1,505.00	1,725.00	1,900.00	2,095.00	2,323.00
87"	1,570.00	1,780.00	1,961.00	2,164.00	2,401.00
90"	1,634.00	1,835.00	2,021.00	2,232.00	2,475.00
93"	1,698.00	1,890.00	2,083.00	2,306.00	2,559.00
96"	1,762.00	1,944.00	2,144.00	2,380.00	2,641.00
99"	1,828.00	1,999.00	2,205.00	2,454.00	2,721.00
102"	1,880.00	2,053.00	2,266.00	2,527.00	2,802.00
105"	1,932.00	2,109.00	2,327.00	2,601.00	2,883.00
108"	1,986.00	2,165.00	2,389.00	2,675.00	2,963.00
111"	2,039.00	2,219.00	2,450.00	2,749.00	3,044.00
114"	2,092.00	2,274.00	2,511.00	2,823.00	3,124.00
117"	2,145.00	2,328.00	2,572.00	2,896.00	3,206.00
120"	2,198.00	2,383.00	2,634.00	2,976.00	3,290.00
123" 126"	2,250.00 2,304.00	2,437.00 2,493.00	2,695.00 2,756.00	3,055.00 2,134.00	3,374.00 3,459.00
120	2,304.00	2,493.00	2,817.00	3,212.00	3,543.00
132"	2,410.00	2,602.00	2,878.00	3,292.00	3,627.00
135"	2,463.00	2,657.00	2,939.00	3,372.00	3,712.00
138"	2,516.00	2,712.00	3,001.00	3,451.00	3,796.00
141"	2,569.00	2,767.00	3,062.00	3,530.00	3,881.00
144"	2,623.00	2,823.00	3,123.00	3,608.00	3,965.00
147"	2,675.00	2,876.00	3,184.00	3,688.00	4,050.00
150"	2,729.00	2,932.00	3,245.00	3,767.00	4,134.00
153"	2,782.00	2,986.00	3,307.00	3,847.00	4,218.00
156"	2,836.00	3,041.00	3,368.00	3,926.00	4,302.00
Over 156" add for					
each inch*	18.00	19.00	20.00	27.00	29.00
-					
*Extra charge for length weld for Toj over 156" long	ps 647.00	722.00	897.00	954.00	1,031.00
Approx. ship wt. p linear foot	er 22#	24#	26#	28#	30#

* Note: For dimensions in fractions of an inch, round up to next full inch to calculate price.

Illustration D



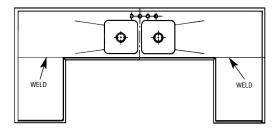
For Tops Exceeding 25" Wide

For sink and/or countertops wider than 25"...

add the desired width of top (A) to height of back (B) and use following:

- a) When total of A plus B is 29" or less, use price column under 4" back.
- b) When total of A plus B is over 29" to 33" inclusive, use price column under 8" back.
- c) When total of A plus B is over 33" to 37" inclusive, use price column under 12" back.
- d) When total of A plus B is over 37" to 41" inclusive, use price column under 16" back.

Illustration E

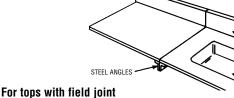


For welded one piece tops..."L" or "U" shapes.

In pricing tops use full wall dimensions and add for each weld as follows:

Unit with no back (up to 25" wide) add	\$ 647.00
Unit with 4" back or less add	722.00
Unit with back over 4" add	897.00

Illustration F



(For site assembly)

For straight, "L" or "U" shaped units requiring field joint (because of structural limitations) add for **each** field joint:

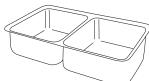
Unit with no back (up to 25" wide) add\$	810.00
Unit with 4" back or less add	903.00
Unit with back over 4" add1	,128.00

Sinks for Custom Made Sink Tops

List Price CUSL-31 Effective: December 4, 2006 (Supersedes CUSL-30)

CONVENTIONAL SINKS





SINGLE COMPARTMENT

	INSIDE COMPARTMENT							
MODEL NUMBERS	LENGTH	WIDTH	DEPTH	PRICE				
LMR2013	7 1/2	15 3/4	5 1/2	\$ 749.00				
LR1522	11 1/2	16	7	749.00				
BLR15	12	9 1/4	6 1/2	749.00				
LR1517	12	12	7	749.00				
*	12	14	7	749.00				
LR1722	13 1/2	16	7	749.00				
LR1716	14	10	7	749.00				
LR1720	14	14	7	749.00				
LR2022	16	16	7	810.00				
LR2219	18	14	7	810.00				
*	18	20	7	917.00				
LR2222	19	16	7	863.00				
LR2522	21	15 3/4	7 1/4	917.00				
*	22	16	7	917.00				
*	24	18	7	1,034.00				
LR3122	28	16	7	1,034.00				

DOUBLE COMPARTMENT

	COMPARTMENTS		COMPARTMEN		LIST
MODEL NUMBERS	OVERALL	LENGTH	WIDTH	DEPTH	PRICE
*	17 1/8	7 1/2	15 3/4	5 1/2	\$1,499.00
LR2922	25 1/8	11 1/2	16	7	1,499.00
*	26 1/8	12	9 1/4	6 1/2	1,499.00
LR2918	26 1/8	12	12	7	1,499.00
*	26 1/8	12	14	7	1,499.00
LR3322	29 1/8	13 1/2	16	7	1,499.00
*	30 1/8	14	10	7	1,499.00
LR3319	30 1/8	14	14	7	1,499.00
*	34 1/8	16	11 1/2	7	1,499.00
LR3722	34 1/8	16	16	7	1,621.00
*	38 1/8	18	14	7	1,621.00
LR4322	40 1/8	19	16	7	1,727.00
*	44 1/8	21	15 3/4	7 1/4	1,833.00
*	46 1/8	22	16	7	1,833.00
*	50 1/8	24	18	7	2,067.00
*	58 1/8	28	16	7	2,067.00

DEEP SINKS



SINGLE COMPARTMENT

INSID	INSIDE COMPARTMENT SIZE						
-	WIDTH	DEPTH	PRICE				
11 1/2	16	9 1/2	\$ 890.00				
11 1/2	16	11	961.00				
12	9 1/4	9 1/2	890.00				
12	9 1/4	11 1/2	961.00				
12	12	9 3/4	890.00				
12	12	11 1/2	961.00				
12	14	9 1/2	890.00				
12	14	11 1/2	961.00				
13 1/2	16	9 1/2	941.00				
13 1/2	16	11 1/2	1,011.00				
14	10	9 1/2	890.00				
14	14	9 1/2	941.00				
14	14	11 1/2	1,011.00				
16	16	9 1/2	992.00				
16	16	11 1/2	1,063.00				
18	14	9 1/2	992.00				
18	14	11 1/2	1,063.00				
18	20	9 1/2	1,100.00				
18	20	11 1/2	1,172.00				
19	16	9 1/2	1,055.00				
19	16	11 1/2	1,126.00				
21	15 3/4	9 1/2	1,100.00				
21	15 3/4	11 1/2	1,172.00				
22	16	9 1/2	1,100.00				
22	16	11 1/2	1,172.00				
24	18	9 1/2	1,174.00				
24	18	11 1/2	1,256.00				
28	16	9 1/2	1,174.00				
28	16	11	1,256.00				
	LENGTH 11 1/2 13 1/2 13 1/2 14 14 16 16 18 18 19 19 21 22 22 24 24 28	LENGTH WIDTH 1111/2 16 1111/2 16 12 91/4 12 91/4 12 91/4 12 12 12 12 12 14 12 14 12 14 12 14 131/2 16 131/2 16 131/2 16 14 10 14 14 16 16 17 16 18 14 18 20 19 16 19 16 21 153/4 21 153/4 22 16 24 18 24 18 28 16	LENGTHWIDTHDEPTH11 1/2169 1/211 1/21611129 1/49 1/2129 1/411 1/212129 3/4121211 1/2121211 1/212149 1/212149 1/212149 1/212149 1/2121411 1/213 1/2169 1/213 1/21611 1/214109 1/214149 1/214149 1/216169 1/2161611 1/218149 1/218209 1/2191611 1/2191611 1/22115 3/49 1/22115 3/49 1/2221611 1/224189 1/2241811 1/228169 1/2				



DOUBLE COMPARTMENT

	COMPARTMENTS	INSIDE	INSIDE COMPARTMENT SIZE					
MODEL NUMBERS	OVERALL	LENGTH	WIDTH	DEPTH	PRICE			
DLR332210	29 1/8	13 1/2	16	9 1/2	\$1,880.00			
DLR332212	29 1/8	13 1/2	16	11 1/2	2,021.00			
*	58 1/8	28	16	11	2,348.00			

NOTE: MODELS SHOWN ABOVE WITH ASTERISK (*) SHOULD BE SPECIFIED/ORDERED STATING COMPARTMENT SIZE.

SPECIAL INFORMATION

(Prices for Bowls other than Shown – Available on Request)

Above sink compartments with 3 1/2" diameter hole in center (except for BLR15). For drain outlet other than 3 1/2" or off-center, PRICE ON APPLICATION.

*Special Depths:

a. For sink compartment depth over 3" to 7 1/2", use same price as 7 1/2" depth, above.

b. For sink compartment depth over 7 1/2" to 10" use same price as 10" depth, above.

c. For sink compartment depth over 10" to 12" use same price as 12" depth, above.

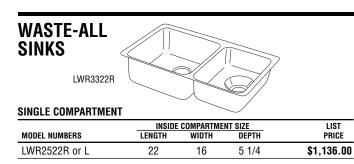
The above listing represents standard die-drawn sinks. These have lower prices and shorter lead times than custom-fabricated sizes.

The above bowls can be rotated 90° from above lengths and widths when required.

Custom-fabricated bowl sizes are available. Contact your Elkay sales representative for more information.

Please see pages 6 and 7 for custom features available for sink tops.

Sinks for Custom Made Sink Tops



DOUBLE COMPARTMENT

	COMPARTMENTS REGULAR COM				WASTE-A	LL COMP	ARTMENT	LIST
MODEL NUMBERS	OVERALL	LENGTH	WIDTH	DEPTH	LENGTH	WIDTH	DEPTH	PRICE
LWR3322R or L	29 5/8	16	16	7	11 1/2	16	5 1/2	\$1,777.00

"R" or "L" Suffix... Use R (right) or L (left) to indicate location of Waste-All compartment

CUISINE CENTRÉ

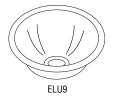


TRIPLE COMPARTMENT

LENGTH IS LEFT TO RIGHT – WIDTH IS FRONT TO BACK INSIDE EACH COMPARTMENT									<u>:K</u>		
MODEL	COMPART.		LEF	т	C	ENTE	R	F	RIGH	т	LIST
NUMBER	OVERALL	L	W	D	L	W	D	L	W	D	PRICE
LCR4322	41 1/2	14	18	7 1/4	9 1/4	12	5 1/2	14	18	7 1/4	\$ 2,733.00

OVAL AND ROUND BOWLS





OVAL BOWLS (INCL. OVERFLOW)

	NT SIZE	LIST				
MODEL NUMBERS	LENGTH	WIDTH	DEPTH	PRICE		
LLVR1310	13 5/8	10 1/8	5 13/16	\$ 731.00		
ELU1511	15 1/2	15 1/2 11 3/8		790.00		
ROUND BOWLS						
MODEL NUMBERS	INSIDE DI	AMETER	DEPTH	LIST PRICE		
ELU9	9" RO	UND	4 3/4	\$ 640.00		
ELU12	12" R0	12" ROUND		672.00		
ELU12LV	12" ROUN	ID W/OF	6	703.00		
ELU12FB	12" ROU	12" ROUND FB		819.00		
ELU16	16" R0	UND	8	950.00		
ELU16LV	16" ROUN	16" ROUND W/OF		16" ROUND W/OF		981.00
ELU16FB	16" ROU	IND FB	8	1,130.00		
LLVR19	14" ROUN	ID W/OF	7	731.00		

SPECIAL INFORMATION

(Prices for Bowls other than Shown – Available on Request)

Above sink compartments with 3 1/2" diameter hole (except for oval, round, and ELU1111). For drain outlet other than 3 1/2", PRICE ON APPLICATION. *Special Depths:

a. For sink compartment depth over 3" to 7 1/2", use same price as 7 1/2" depth, above.

b. For sink compartment depth over 7 1/2" to 10" use same price as 10" depth, above.

c. For sink compartment depth over 10" to 12" use same price as 12" depth, above.

SINKS AND TRAY COMBINATION



DOUBLE COMPARTMENT

		COMPARTMENT SIZE							
MODEL NUMBERS	COMPARTMEN OVERALL	TS R L	EGUL/ W	AR D	L	DEEP W	D	LIST PRICE	
STLR3322R or L	. 29 1/8	13 1/2	16	7	131/2	16	9 1/2	\$ 1,690.00	
STLR4322R or L	40 1/8	19	16	7	19	16	9 1/2	1,919.00	
"B" or "I " Suffix	Lise B (right)	or I (left	t) to i	atesiha	location o	of ext	ra daan	compartment	

"R" or "L" Suffix... Use R (right) or L (left) to indicate location of extra deep compartment.

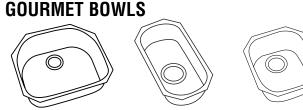
OFFSET BOWLS



DOUBLE COMPARTMENT

LR250

	COMPARTMENT SIZE								
MODEL	COMPARTMENTS		LEFT			RIGHT		LIST	
NUMBERS	OVERALL	L	W	D	L	W	D	PRICE	
LR250	29 5/8	14	18	7 1/4	13 1/2	16	7 1/4	\$ 1,932.00	



ELU2118

ELU715

ELU1113

	INSIDE COMPARTMENT SIZE			LIST
MODEL NUMBERS	LENGTH	WIDTH	DEPTH	PRICE
ELU714	7	14 1/8	5 9/16	\$ 890.00
ELU715	7 1/2	15 3/4	5	749.00
ELU1111	11 1/2	11 1/2	6 3/8	1,397.00
ELU1113	11 3/4	13 1/4	5 15/16	890.00
ELU1317	11 1/2	15	7 1/2	1,155.00
ELU1618	16	18	9 1/2	1,654.00
ELU1716	16	17 1/2	7 1/2	1,654.00
ELU2118	21	18 5/8	7 1/2	1,437.00
ELU211810	21	18 5/8	10	1,495.00
ELU2421	20 3/8	18	6	2,217.00

The above listing represents standard die-drawn sinks. These have lower prices and shorter lead times than custom-fabricated sizes.

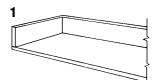
The above bowls can be rotated 90° from above lengths and widths when required.

Custom-fabricated bowl sizes are available. Contact your Elkay sales representative for more information.

Please see pages 6 and 7 for custom features available for sink tops.

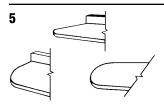
Custom Features Price Schedule

List Price CUSL-31 Effective: December 4, 2006 (Supersedes CUSL-30)



ADD FOR EACH RETURN END

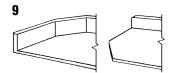
4" high	 0
8" high	 0
12" high	 0
16" high	 0



OUTSIDE RADIUS CORNERS*

Add the following flat charges to flat or

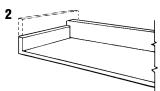
raised rim tops:	W/RIM	FLAT
Up to 1" radii Over 1" to 3" radii		\$96.00 135.00
Add per inch over 3" radii	.N/A	28.00
15" radii	.N/A	704.00
*Not available with feature #1	7 or #7.	



OUTSIDE ANGLE CUTS

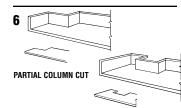
Following flat extra charge applied to flat or raised rim tops.

At corner where there is a backsplash and/or return end\$317.00 At corner where there is NO backsplash



LOWER/HIGHER BACKSPLASH OR RETURN ENDS

Where return end is lower or higher than height of backsplash of sink or counter top...in addition to charge for return end. add flat charge of\$119.00



FULL COLUMN CUT

7

OF TOP

11

a raised rim edge.

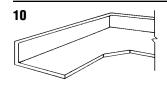
PARTIAL COLUMN CUT

Add following flat charges for this condition: Unit has no hackenlash \$232.00

UTIL 1145 110 DAUKSPIASIT	.9232.00
Unit has 4" back (or less)	
Unit has back over 4"	462.00

FULL COLUMN CUT

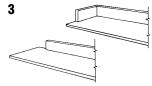
Add following flat charges for this condition:



INSIDE ANGLE CUTS

Following flat extra charge applied to flat or raised rim tops.

INSIDE "L" corner angle up



SHORTER BACKSPLASH OR RETURN ENDS

Where backsplash or return end is shorter than sink length or width... add flat charge of\$144.00

BULL NOSE FRONT/SIDE EDGE

Bull nose offered with 3/4" radius

(1-1/2" Dia.) on front and/or sides in

Bull nose is normally provided without

If required with standard 5/32" raised

rim feature, bowls need to be located

4" from front and/or side edge of top.

Exposed end or back finished

In either above rim condition... add flat charge of\$385.00

FINISHED BACKSPLASH

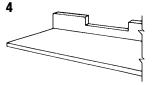
Finishing off exposed backs or ends up to 4" high by 26"

Backs or ends over 4" and up to

in length (or less) add \$430.00

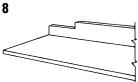
8" by 26" in length (or less) add496.00

place of standard 1-1/2" turn down.



FULL NOTCHING OF BACKSPLASH

Full cutout of backsplash as shown in this example.. add flat charge of\$249.00



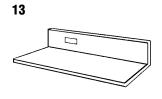
PAR BAC

Partial cutout of backsplash as shown in this example...

12	Г	
<u></u>	Corner cove	
COVED TYPE C	DRNERS	

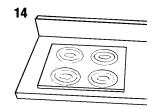
Coved corners where top surface meets
backsplash (and/or ends), 1/4" radius is
standard (no extra charge).

\$197.00	1/2" or 3/4" radii at back only 1/2" or 3/4" radii at each
	return end
100.00	1/2" or 3/4" radii at each partial column cut1/2" or 3/4" radii at each
. 197.00	full column cut



ELECTRICAL CUTOUT

For cutting back with opening to receive one to four gang electric or switch box. add flat charge of\$73.00

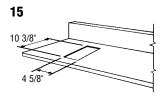


DROP-IN RANGE OPENING

For cutting and reinforcing opening in top deck to receive rectangular gas or electric range

add flat charge of\$304.00

(Be sure to furnish manufacturer's name and complete model number)



NUTONE CUTOUT

Cutout top deck to receive NuTone power unit, location optional. (Be sure to provide clearance of 6 3/4" under counter area at this location).

add flat charge of\$241.00

RTIAL NOTCHING OF Cksplash	
tial cutout of backenlach as shown in	r

add flat charge of\$187.00

16

UNDER SHELVES (#16-Gauge)

For use under drainboards arranged for bolting to support legs.

WHEN WIDTH IS:

Add for each up to 27 1/2" **\$340.00 per ft.** linear foot 28" to 33 1/2" **442.00 per ft.**

Add for additional leg support as required, refer to #18.

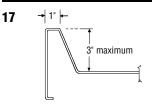
All dimensions are in inches. To convert to millimeters, multiply inches by 25.4.

Custom Features Price Schedule

18

22

List Price CUSL-31 Effective: December 4, 2006 (Supersedes CUSL-30)

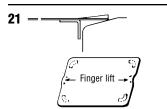


HIGHER RAISED RIM*

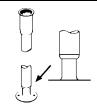
Elkay standard raised rim is 5/32". Raised edges up to 3" can be supplied. Add for each linear foot.

Up to 1" high, per foot	\$42.00
1" to 2" high, per foot	47.00
2" to 3" high, per foot	51.00

*Not available with feature #5 or #7



SINK COMPARTMENT FLAT COVERS



LEG TYPE SUPPORTS

1 5/8" O.D. stainless steel tubing (up to 34 1/2" long) Each leg......**\$225.00**

34 1/2" leg places sink 36", floor to sink top rim). Gusset welded to steel under channel of top.

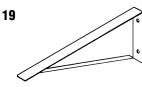
Note: Add #20B steel channels for proper top support.

APRONS FOR SINKS (#18 Gauge)

For adding 7" to 9" apron up to 48" length add flat extra charge of**\$386.00**

Beyond 48" (including return ends)

add for each additional linear inch 5.00



SUPPORTING BRACKETS

23

#14 gauge stainless steel, angle type solid brackets, each......\$159.00

Recess for flush cover

RECESSING COMPARTMENTS FOR

...\$507.00

FLUSH MOUNT COVERS⁴

as extra charge for recessing

each compartment

Where this feature is required add,

*Not available on oval and round bowls.

Note: Add #20B steel channels for proper top support.

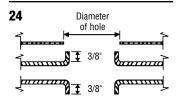


20

SPECIAL WOOD FASTENING STRIPS OR STEEL CHANNELS

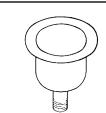
 A. Wood strips are supplied 2" wide as standard. Add for width over 2" up to 4", add per linear foot ...\$ 10.00

length, left and right widths, for tops over 96° in length, back length also needs to be supported. *See #18 if legs req'd or #19 if brackets req'd.



SPECIAL ROUND OPENINGS

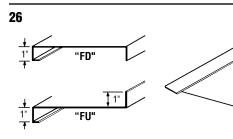
For each round opening cut-out up to 1 1/2" diameter, add\$30.00
Over 1 1/2" up to 6" diameter, add
For each vandal proof type hole, add78.00
For each hole with 3/8" flange turned up or down, add
(No extra charge for furnishing 1 1/2" diameter faucet openings.)



CUP TYPE SINKS

25

Made of #16 gauge, type #316 stainless steel with 3/4" flange. 1 1/2" IPS, SS outlet, 2 1/4" long tailpiece.

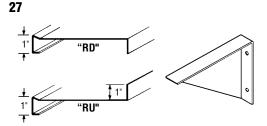


STYLE "FD" AND STYLE "FU" SHELVING

Fabricated of #18 gauge, nickel bearing (18-8, type 304) stainless steel with flat rim. (Brackets extra).

	6"	8"	10"	12"
Min, base-(up to 24" long)	\$286.00	\$290.00	\$301.00	\$309.00
Add for each inch of length	9.00	10.00	10.00	11.00
Brackets (#16 gauge St.St.)				
Each	82.00	82.00	89.00	89.00

(If #16 gauge shelving required, add 10% to above.)



STYLE "RD" AND STYLE "RU" SHELVING

Fabricated of #18 gauge, nickel bearing (18-8, type 304) stainless steel with raised rim. (Brackets extra).

	Shelf widths			
	6"	8"	10"	12"
Min, base–(up to 24" long) Add for each inch of length	\$334.00 9.00	\$338.00 10.00	\$348.00 10.00	\$358.00 11.00
Brackets (#16 gauge St.St.) Each	82.00	82.00	89.00	89.00

(If #16 gauge shelving required, add 10% to above.)

SPECIAL NOTES

Optional construction

#16 gauge top construction, with channel type reinforcing members, (less solid reinforcing plate feature) will be furnished at same price as #18 gauge when required.

Optional materials

Units may also be fabricated of Type 316 stainless steel. Price on application.

List Price CUSL-31 Effective: December 4, 2006 (Supersedes CUSL-30)



In keeping with our policy of continuing product improvement, Elkay reserves the right to change product specifications without notice.

Elkay 2222 Camden Court Oak Brook, Illinois 60523 U.S.A. elkavusa.com Phone: (630) 574-8484 Fax: (630) 575-4760 Customer Service: (630) 572-3192 Copyright ©2006 Elkay Printed in U.S.A. (12/06) F-4168